

# PRESENTATION PREPARATION GUIDELINES

RESCON 2024

#### **CONTENTS OF THIS TEMPLATE**

#### Here's what you'll find in this template:

- 1. A slide structure that can be used as a template for RESCON 2024 oral presentation slides.
- 2. This is best viewed using MS PowerPoint 2017 or above.
- 3. You do not need to use/edit this template; it is intended to be used only as a guideline.
- 4. If you have made your presentation in LaTeX beamer, no worries, beamer is good!
- 5. Only common fonts have been used (Arial and Raleway), if you do not have them, you can download them from google fonts, or use any font of your liking.
- 6. Some more layouts for different requirements, such as
  - Section headers
  - Graphic and text/list
  - Summary slide
  - Comparison tables
  - List with block columns
  - Icon slids

#### **GUIDELINES ONCE MORE**

Just before moving on, recall the guidelines for the online presentation preparation.

- 1. The duration of the presentation should **not exceed 10 minutes**.
- 2. Number the slides!
- 3. Presenters must present at the room where their session is conducted 30 minutes before the session starts and save their slides in the the computer before the session begins.

#### **CONTENTS**

01

#### **INTRODUCTION**

You can include a subtopic here

02

#### **METHODOLOGY**

You can include a subtopic here

03

#### **RESULTS & DISCUSSION**

You can include a subtopic here

04

#### **CONCLUSIONS**

You can include a subtopic here

## -INTRODUCTION -

A section break slide like this will not count as a slide. It is there for good organization of the presentation.

#### INTRODUCTION

Introduction can span across multiple slides. Keep in mind, your presentation should be limited to a maximum of 17 slides to accommodate the 10-minute time limit. Include the objective/motivation of the research, some background material for the audience to follow your work, and a brief outline of what you did here.

#### **BACKGROUND**

#### TOPIC 1

No need to adhere to the graphics shown in here. You can use a list to outline the topics.

#### **TOPIC 3**

Keep the background to a maximum of 2 slides. You can explain things further when you present.

#### **TOPIC 2**

Your audience would consist of the chairs – experts in the field, and participants.

#### **TOPIC 4**

You can add/remove subtopics to your liking. You can also add a literature review here.

#### **RESEARCH OBJECTIVES**

#### **TASK**

Again, it is OK to list your objectives of the research. The graphics are here just to show that there can be variations.

#### **SUB TASK**

Research objectives should be clearly stated, so that the audience can follow you on why you did this research.

#### **SUB TASK**

Try to keep the objectives to a single slide. You can list the main objectives and explain them in the oral presentation.

#### LITERATURE REVIEW

1.

You can include the main idea in the literature that is relevant to your research here.

A. Author, (1986)

2.

Cite the things in your references slide, if possible.

J. Doe, (2001)

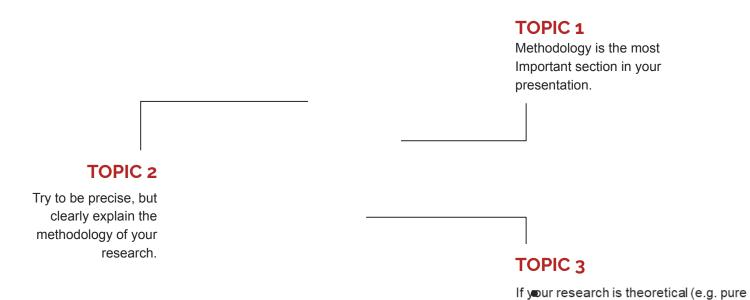
3.

Again, this is only a suggestion, feel free to use different slides if you want.

G. Rai and S. Dennet (2019)

## **METHODOLOGY**

#### **METHODOLOGY**



mathematics) this section can be

#### **FACTORS TO CONSIDER**

#### 1. FACTOR 1

This is just a layout slide; you can use this for a list that is pleasing to the eye.

#### 2. FACTOR 4

This is just a layout slide; you can use this for a list that is pleasing to the eye.

#### 3. FACTOR 2

This is just a layout slide; you can use this for a list that is pleasing to the eye.

#### 4. FACTOR 5

This is just a layout slide; you can use this for a list that is pleasing to the eye.

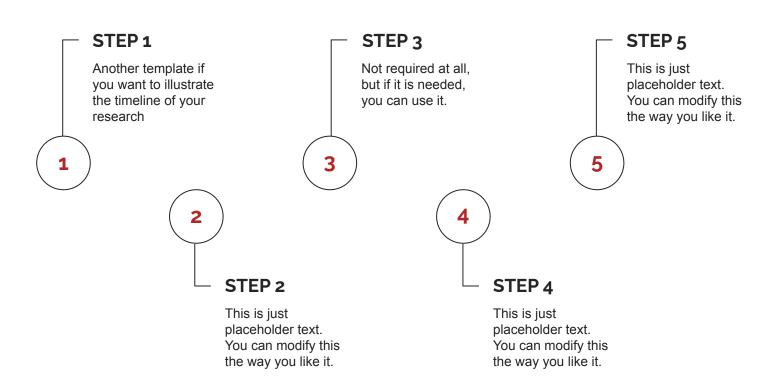
#### 5. FACTOR 3

This is just a layout slide; you can use this for a list that is pleasing to the eye.

#### 6. FACTOR 6

This is just a layout slide; you can use this for a list that is pleasing to the eye.

#### **RESEARCH TIMELINE**



#### **SUMMARY SLIDE**

#### **SAMPLE SIZE**

- Young healthy people
- 20 80 participants
- Not expected to benefit from the medicine

#### **ICON SUMMART**







Mars

Venus

Mercury







Saturn



Neptune



#### FACT 1

Can state the Goal here.



#### FACT 2

Placeholder text, feel free to change.



#### FACT 3

You can use the icons in the last few pages, if relevant.

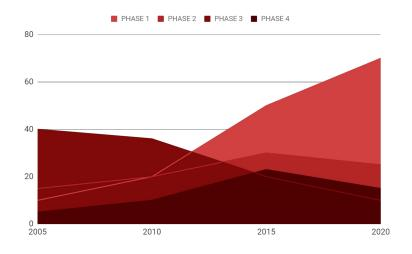
80%

Some number that is related to the result.

#### **RESULTS**

A single paragraph summary that can tell the audience in a captivating manner the main takeaways of your results. Just a suggestion to improve visual aids.

#### **GRAPH WITH TEXT**



You can use this layout to put graphs with text. You can use lists

- Bullet 1
- Bullet 2
- Bullet 3

Or anything that would precisely, but effectively, communicate what's in the graph.

If you want to modify this graph, click on it, follow the link, change the data and paste the new graph here

#### **COMPARISON TABLE**

#### **EXPERIMENT A**

#### **EXPERIMENT B**

TREATMENT	Test 1	Test 2	Test 3	TREATMENT	Test 1	Test 2	Test 3
Group 1	315	285	600	Group 1	189	285	474
Group 2	210	390	600	Group 2	210	234	444
Group 3	240	165	580	Group 3	367	123	396

## -CONCLUSIONS-

#### **CONCLUSIONS**

You can use any other layout to write your conclusions. Include the limitations of the research and any future research work in this slide as well. This can span multiple pages, but clearly state your conclusions so that the audience can give you a constructive feedback.

#### REFERENCES

- 1. Hatcher, A., *Algebraic Topology*, 1<sup>st</sup> Edition (2001), Cambridge University Press.
- 2. Palais, R. A., On the Existence of Slices of non-compact Lie Groups, Annals of Mathematics, March 1961, (pp251-280).
- 3. <a href="https://www.sciencedirect.com/topics/mathematics/projective-space">https://www.sciencedirect.com/topics/mathematics/projective-space</a>
- 4. Here you can list your major reference websites or publications.
- 5. Here you can list your major reference websites or publications.
- 6. Here you can list your major reference websites or publications.

#### **THANK YOU**

Any questions?

youremail@gmail.com +94 71 274 1791 yourwebsite.com







### END OF SLIDE SHOW


Total Number of Slides = 17 (Excluding Section Headers and Title Slide)

## 01

## THIS IS ANOTHER TYPE OF SECTION BREAK

#d24141 #b42526 #800909 #4f0000

#### change the color







resize change the stroke and fill color Flaticon's extension

paint bucket/pen

















#### **SUCCESS RATE**



